

CONTACT EXCLUSIVE AGENTS

MICHAEL HORNE

mhorne@ripconj.com 201.351.8782

STEVEN WINTERS

swinters@ripconj.com 201.335.6050



611 River Drive 3rd Floor Elmwood Park, NJ 07407 201.777.2300

Please visit us at ripconj.com for more information

This information has been secured from sources we believe to be reliable, but we make no representations as to the accuracy of the information. References to square footage are approximate. Buyer must verify the information and bears all risk for any inaccuracies.

RETAIL SPACE SOMERSET, NJ REDEVELOPMENT SITE

1213 NJ-27

0.57 acres

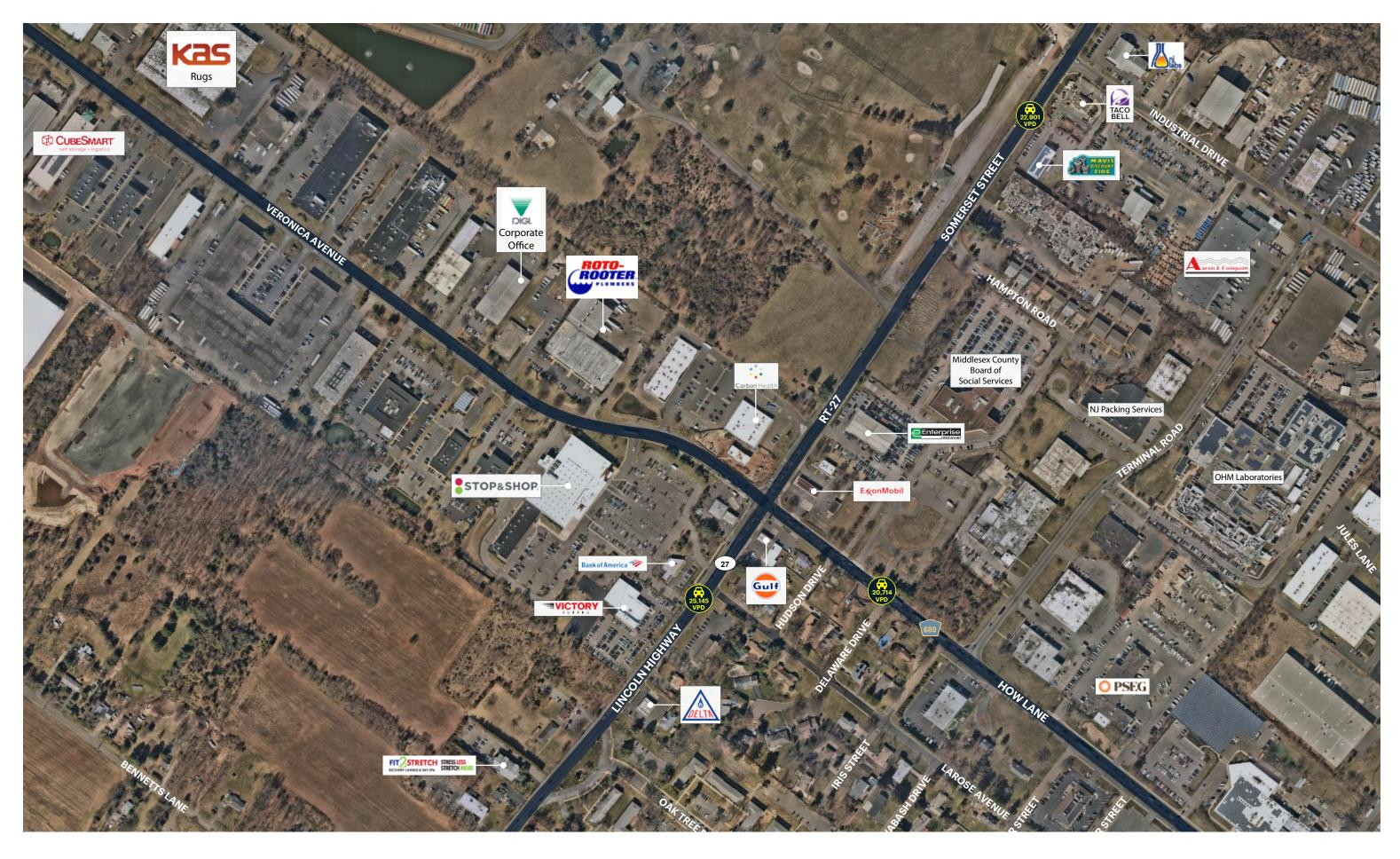
ASKING RENT Upon Request

STATUS OF PREMISES

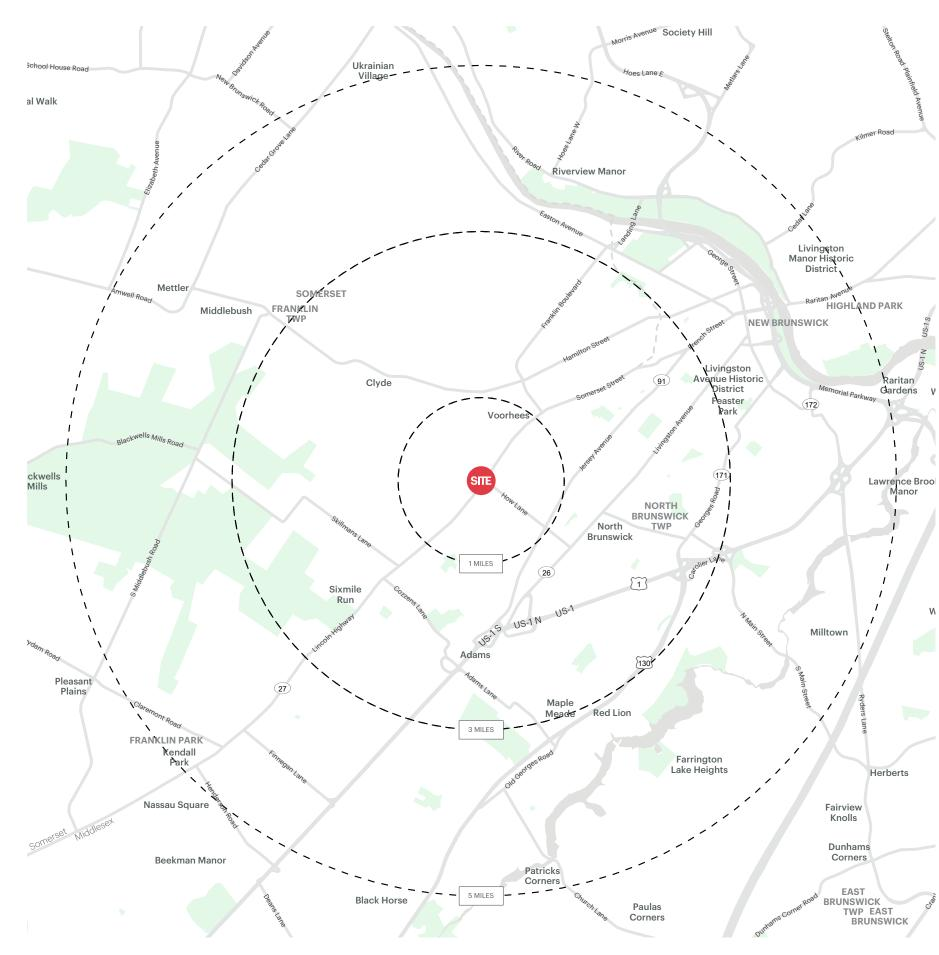
Site available for redevelopment; may not be used as a gas station

Negotiable

LOW-LEVEL AERIAL



DEMOGRAPHICS



1 MILE RADIUS

POPULATION 7,631 **HOUSEHOLDS** 2,623 **MEDIAN AGE** 34.7 **COLLEGE GRADUATES** (Bachelor's +) 1,902 - 39.0%

3 MILE RADIUS POPULATION 126,596 **HOUSEHOLDS** 41,723 **MEDIAN AGE** 32.4 **COLLEGE GRADUATES** (Bachelor's +) 32,662 - 42.0%

5 MILE RADIUS POPULATION 237,022 HOUSEHOLDS 78,502 **MEDIAN AGE** 34.3 **COLLEGE GRADUATES (Bachelor's +)** 76,576 - 51.0%

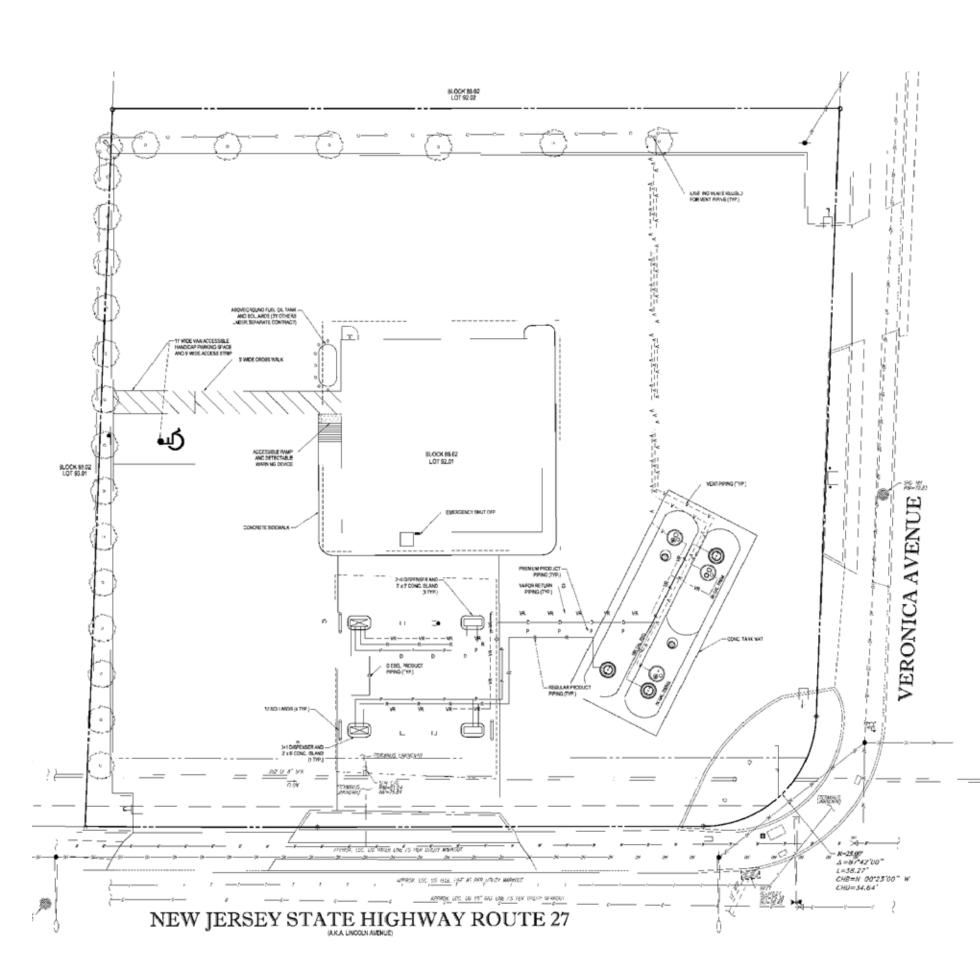
*2022 estimates

TOTAL BUSINESSES 553 **TOTAL EMPLOYEES** 6,927 **AVERAGE HOUSEHOLD INCOME** \$111,093

TOTAL BUSINESSES 4,186 **TOTAL EMPLOYEES** 60,913 **AVERAGE HOUSEHOLD INCOME** \$113,187

TOTAL BUSINESSES 7,685 **TOTAL EMPLOYEES** 112,608 **AVERAGE HOUSEHOLD INCOME** \$133,047

SURVEY



SURVEY OVERLAY

