645 ELEVENTH MORE

EVEN MORE SPACE | EVEN MORE EXPOSURE | EVEN MORE BRANDING | EVEN MORE FLEXIBILITY

645 ELEVENTH MORE POSSIBILITIES


Bring a vision and a plan to the blank canvas that is
645 Eleventh
which offers a distinctive
opportunity for a wide array of potential occupiers.

The building features 225' of linear wraparound frontage along 11th
Avenue and West 47th Street.
This allows for a highly visible branding opportunity to develop an extraordinary presence in the New York market



645 ELEVENTH

MORE BRANDING OPPORTUNITIES









645 ELEVENTH MORE SITUATED

Situate your business in

Midtown West to service the

greater New York Market

645 ELEVENTH MORE FLEXIBILITY

Suitable and supportive of a broad range of uses. No matter the vision, this space is prepared to deliver.

645 ELEVENTH AVENUE NEW YORK, NY



Life Sciences, Biology and Technology adjacent to a burgeoning west side hub



Creative Companies, Fashion Brands, Architects and Engineers

benefit from light, air and Hudson River proximity



Entertainment and Experiential venue is proximate to the entertainment capital

of the world



Production Studios

for broadcast and film with easy access to talent, transportation and supporting services



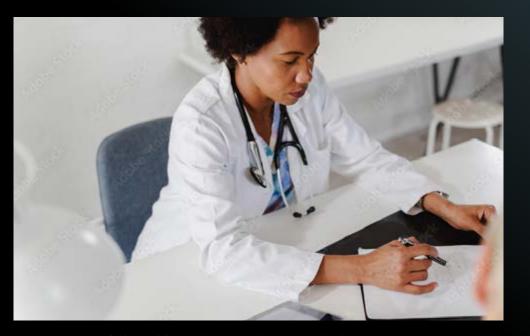
Manufacturing, Logistics and Distribution facilities within minutes of millions



Education and Training Facility
space for students from pre-school to post-graduate



Community Service and Non-profit space for a City dedicated to delivering the best life for all



Medical and Healthcare facilities for a growing population



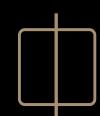
Automotive and e-Automotive
perfect for auto services and showroom space



Entire freestanding corner building



Significant branding potential



75,000 usable SF



+7,500 SF rooftop space



Available immediately



Building within a building potential





Two Vehicle Sized Elevators



Industrial Strength Building

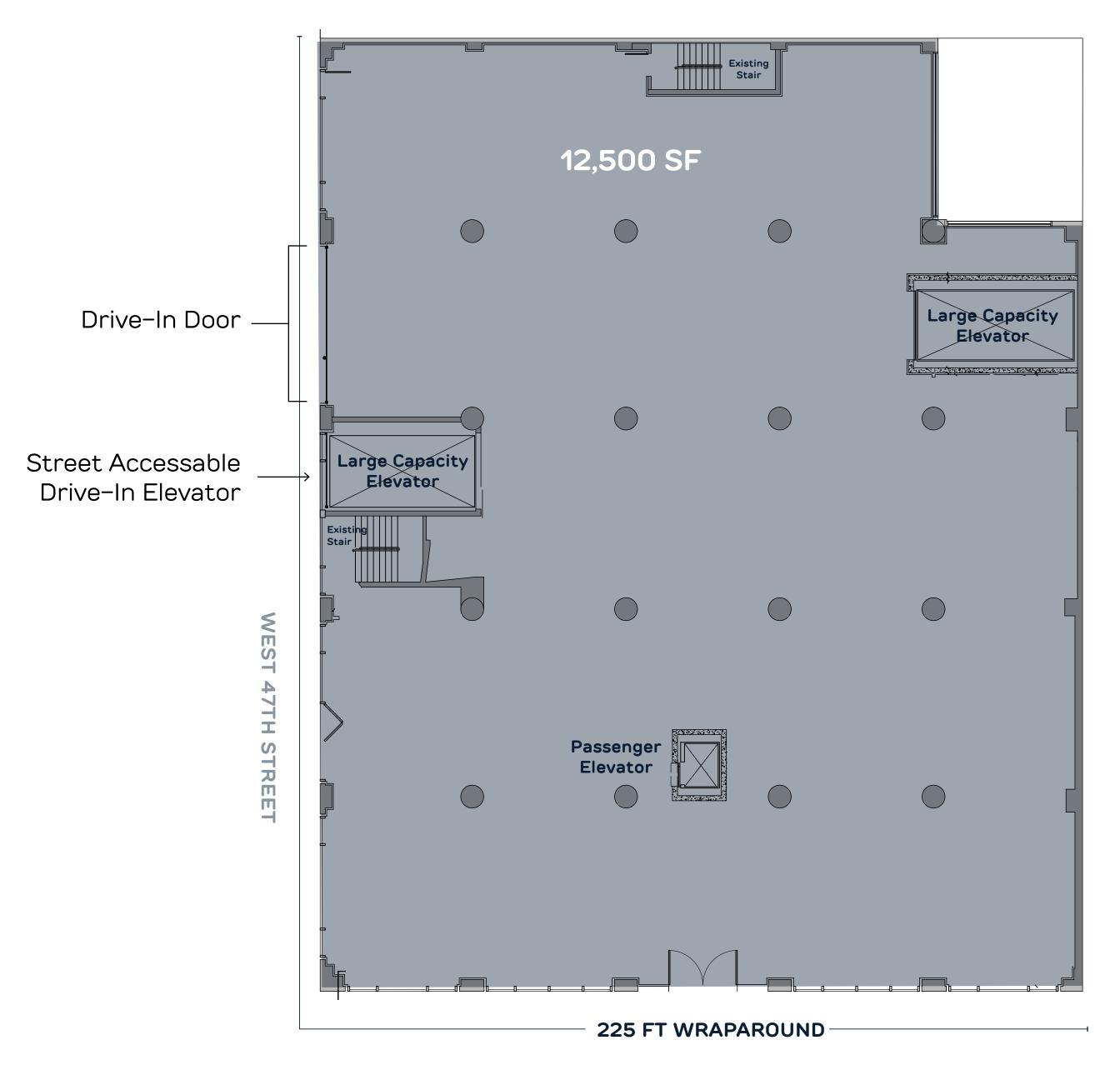


M2–4 zoning wide variety of uses permitted

Roof 7,500 SF 11' -10" Ceiling Height 6th 12,500 SF 645 11' -4" 5th 12,500 SF ELEVENTH 11' -4" 4th 12,500 SF MORE SPACE 11' -4" 3rd 12,500 SF 11' -4" 2nd 12,500 SF 11' -4" Ground 12,500 SF 11' -4" Cellar 5,000 SF

75,000 USABLE SF*

*Not including cellar and usable rooftop




ELEVENTH AVENUE

Ground Floor

12,500 SF

• 225' wraparound

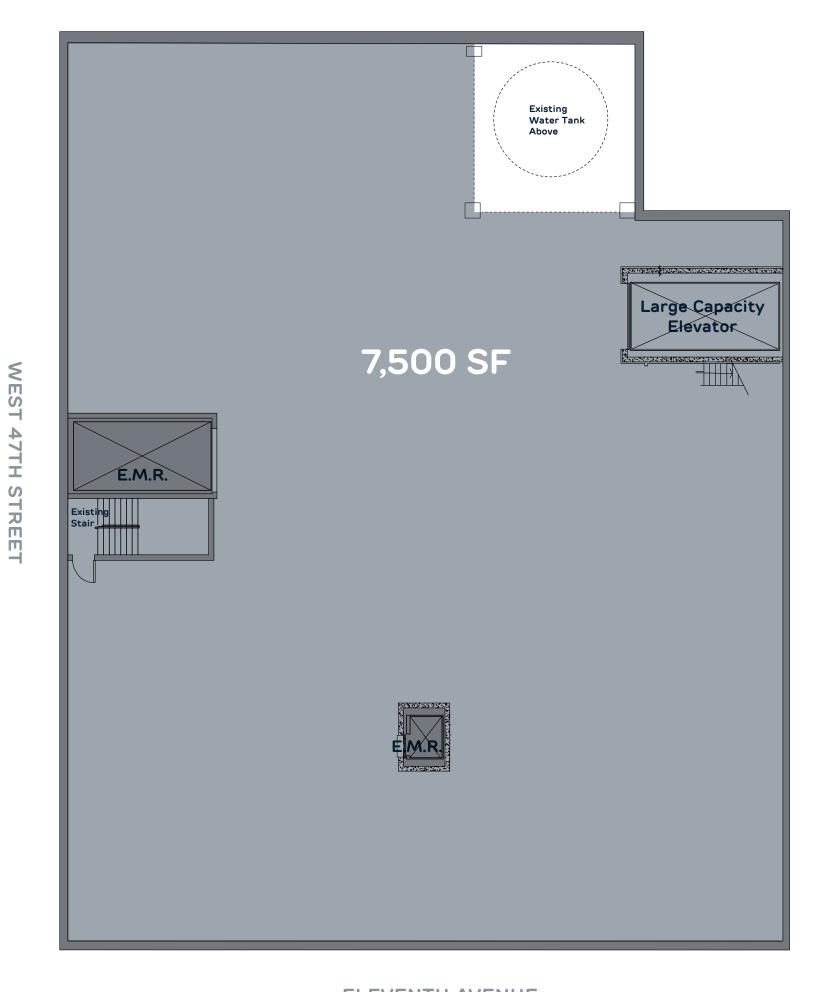


ELEVENTH AVENUE

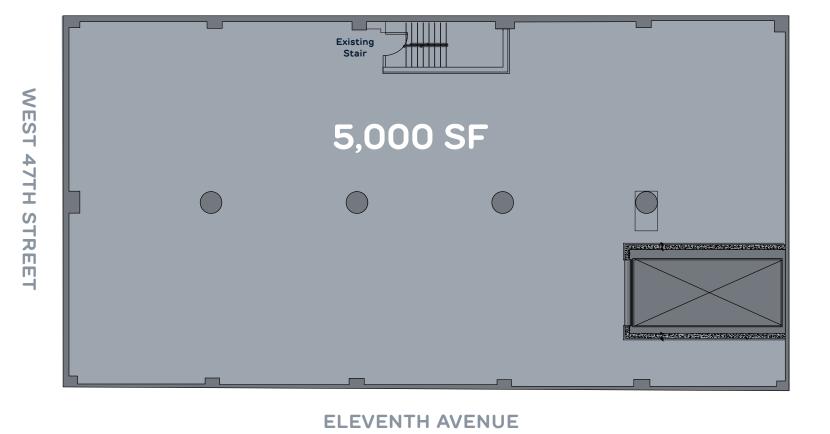
2nd-6th Floors

12,500 SF

Rooftop



Cellar



ELEVENTH AVENUE

Cellar

5,000 SF

Rooftop

7,500 SF



645 ELEVENTH MORE
























Contact Exclusive Agents

GENE SPIEGELMAN

gspiegelman@ripcony.com 212.750.2090

DOUG KLEIMAN

dkleiman@ripcony.com 212.750.2010

MORGAN SINGER

msinger@ripcony.com 212.750.2789

ZACHARY STEINBERG

zsteinberg@ripcony.com
212.750.2789

JEFFREY ROSBASH

jrosbash@ripcony.com 212.750.1053

