

STRATEGICALLY POSITIONED, COMMUNITY DRIVEN

# STRATEGICALLY POSITIONED

Columbia Park Center is a 351,000 SF shopping center in North Bergen, a high-density submarket in Hudson County, New Jersey. Located off John F. Kennedy Boulevard, it offers direct access to major road networks, including the 495, Route 3, the New Jersey Turnpike, and Routes 1 & 9. It also has advantageous proximity to the waterfront communities of Hoboken and Union City. And with a convenient drive to Manhattan via the Lincoln Tunnel, a 2-minute car ride from the site, it offers exceptional visibility for inbound and outbound drivers.

The center offers ample on-site parking, and with an excellent mix of local and regional retail, the opportunities at Columbia Park Center offer unmatched visibility for either local retailers or national ones seeking to expand their regional footprint.





# **COLUMBIA PARK CENTER**

There are multiple space opportunities at Columbia Park Center, ranging from 3,300 to over 33,000 square feet. One of the few shopping complexes with on-site parking, the site also offers convenient local

vehicular access and is close to numerous bus routes that help serve this densely populated submarket of working professionals and families with young children.



**IN A 1 MILE RADIUS:** 

# POPULATION

3 MI 7 MI

363K 1.03M




3 MI 7 MI 44% 36%





3 MI 7 MI \$108K \$106K



406K 7 MI



3 MI 7 MI 60K 169K









# A COMMUNITY



This highly active, family-oriented center is anchored by a super-Shop Rite, along with co-tenants like Big Lots, Old Navy, and Gap Factory, that help to serve the everyday needs of this family-oriented community.



# SITE PLANS



# **GROUND FLOOR SPACES**

SPACE 1 SPACE 2

9,064 SF 7,700 SF (can be split

SPACE 3 1,800 SF - 3,500 SF)

7,808 SF

SPACE 5A

3,308 SF

# **LOWER LEVEL SPACES**

SPACE 6A (Ground floor lower level)

30,741 SF

4,375 SF (Mezzanine)

SPACE 6B (Second level)

34,932 SF

3,350 SF (Mezzanine)

SPACE 6A+6B can be combined

73,398 SF

SPACE 7A Former Gym

25,300 SF

13,500 SF (Ground floor)

11,800 SF (Mezzanine)

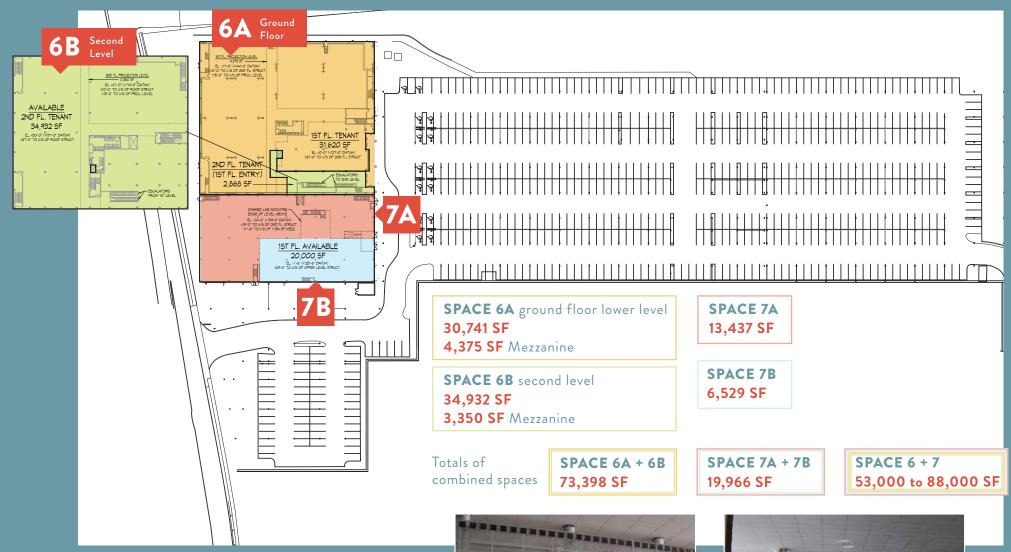
**SPACE 7B** 

6,529 SF

SPACE 7A+7B can be combined


19,966 SF





# SITE PI ANS







# CONTACT EXCLUSIVE AGENTS

## **JAKE FRANTZMAN**

jfrantzman@ripconj.com 201.777.2309

### FLORIAN SUSERMAN

fsuserman@ripconj.com 201.777.2301

# **TODD COOPER**

tcooper@ripcony.com 516.933.8880



611 River Drive 3rd Floor Elmwood Park, NJ 07407 201.777.2300

### Please visit us at ripconj.com for more information

This information has been secured from sources we believe to be reliable, but we make no representations as to the accuracy of the information. References to square footage are approximate. Buyer must verify the information and bears all risk for any inaccuracies.