

## **CONTACT EXCLUSIVE AGENTS**

### **DOUG WEINSTEIN**

dweinstein@ripcony.com 516.933.8880

## **JOHN GENOVESE**

jgenovese@ripcony.com 516.933.8880



1000 Woodbury Road Suite 100 Woodbury, NY 11797 516.933.8880

### Please visit us at ripcony.com for more information

This information has been secured from sources we believe to be reliable, but we make no representations as to the accuracy of the information. References to square footage are approximate. Buyer must verify the information and bears all risk for any inaccuracies.

SIZE

Upon Request

**EXTRAS** \$11.15 PSF

PARKING

# **RETAIL SPACE GREAT NECK, NY 523-531 MIDDLE NECK ROAD**

1,258 SF + Approx. 800 SF Basement 2,145 SF + Approx. 1,200 SF Basement

## **ASKING RENT**

## **On-Site Municipal Parking Lot**

## **CO-TENANTS**

Everfresh Supermarket, Marine Fishers, 27 Dressings

## **NEIGHBORS**

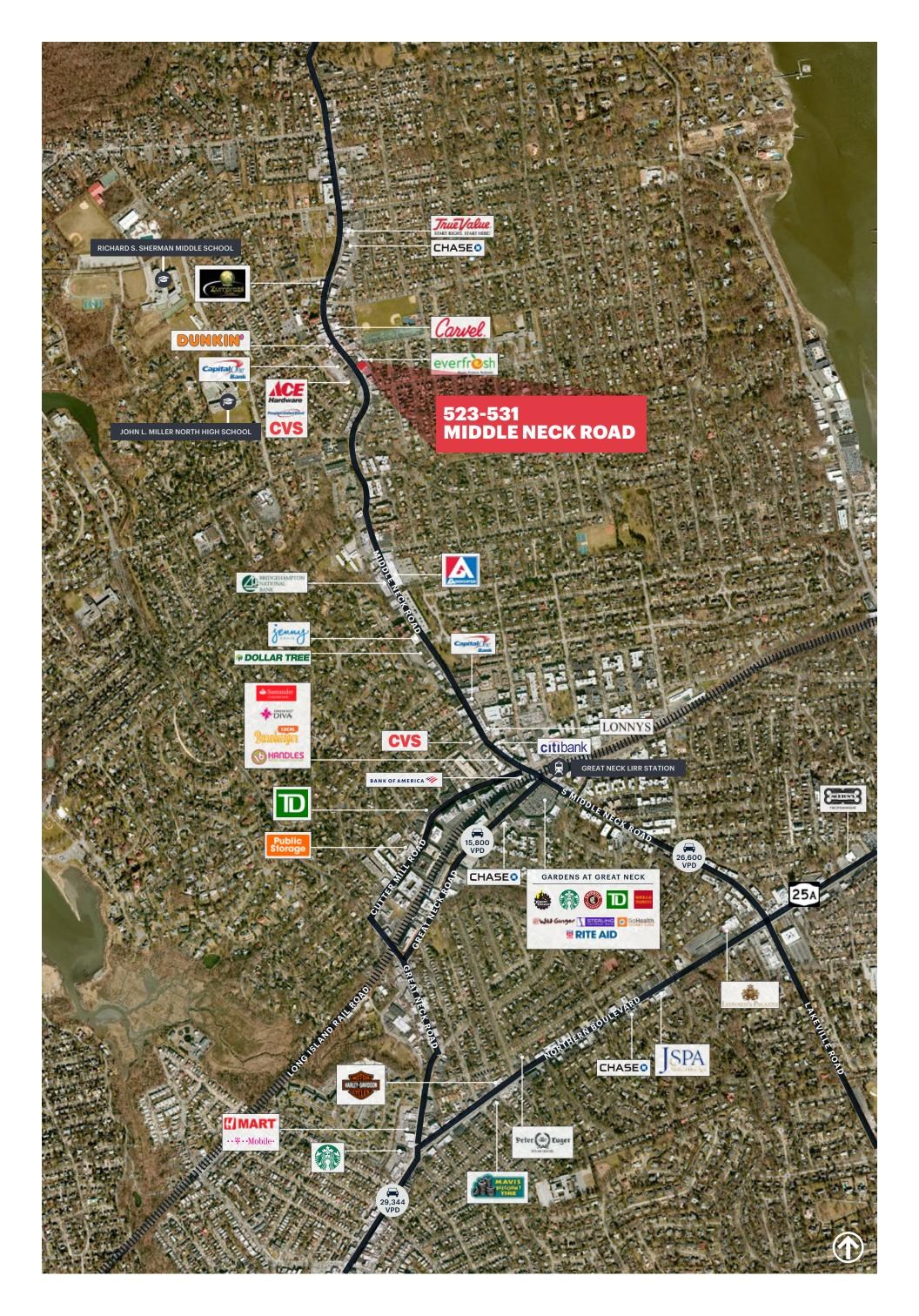
CVS, ACE Hardware, People's United Bank, Capital One Bank, Dunkin', Carvel, Sushi Fussion, Bistro Burger, USPS, 30 Minute Fitness, Marie Blachère Boulangerie

## **COMMENTS**

High vehicular traffic with approximately 15,000 VPD

1.2 Miles from Great Neck Long Island Rail Road Train Station

## **MARKET AERIAL**



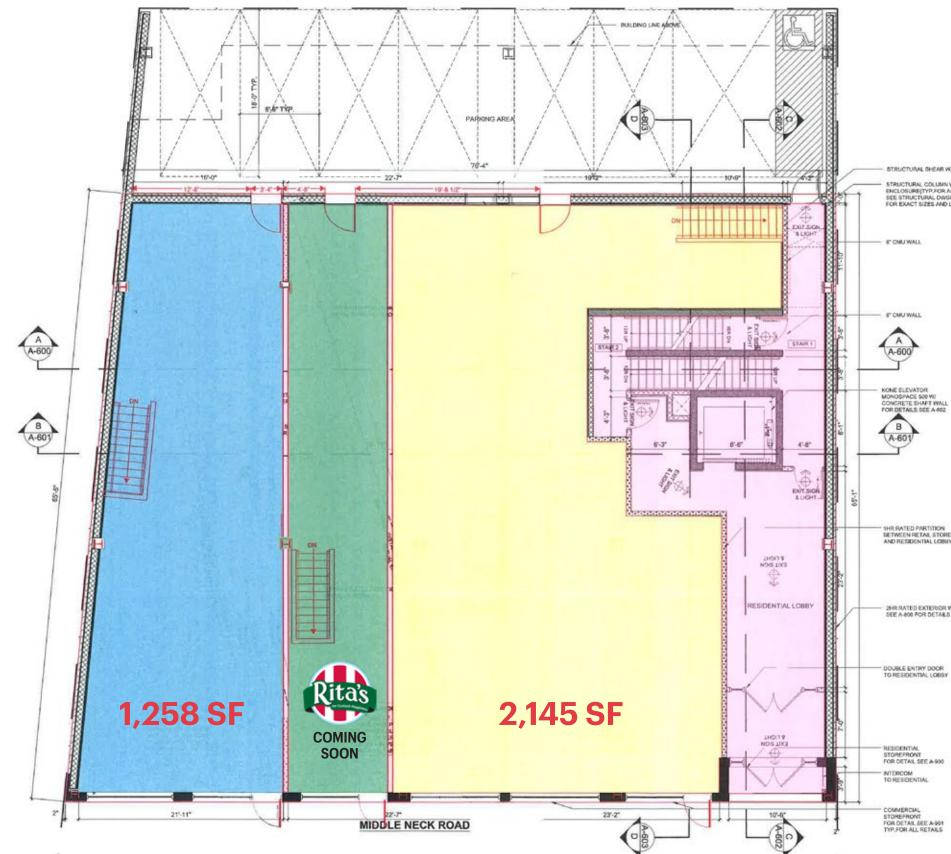
ripcony.com

## AERIAL



ripcony.com

## **FLOOR PLAN**





INTERCOM TO RESIDENTIAL

COMMERCIAL STOREFRONT FOR DETAIL SEE A-901 TVP.FOR ALL RETAILS

RESIDENTIAL STOREFRONT FOR DETAIL SEE A-900

2HR RATED EXTERIOR WAI SEE A-800 FOR DETAILS

SHR RATED PARTITION BETWEEN RETAIL STORE AND RESIDENTIAL LOBBY

STRUCTURAL COLUMN WITHR ENCLOSURE(TYP.FOR ALL) SEE STRUCTURAL DWGS FOR EXACT SIZES AND LOCATIONS

STRUCTURAL SHEAR WALL

## **AREA DEMOGRAPHICS**



POPULATION 18,237 HOUSEHOLDS 6,349 AVERAGE HOUSEHOLD INCC \$196,348 MEDIAN HOUSEHOLD INCCO \$120,346

**1 MILE RADIUS** 

2 MILE RADIUS POPULATION 47,518 HOUSEHOLDS 16,993 AVERAGE HOUSEHOLD INCOME \$200,422 MEDIAN HOUSEHOLD INCOME \$124,221

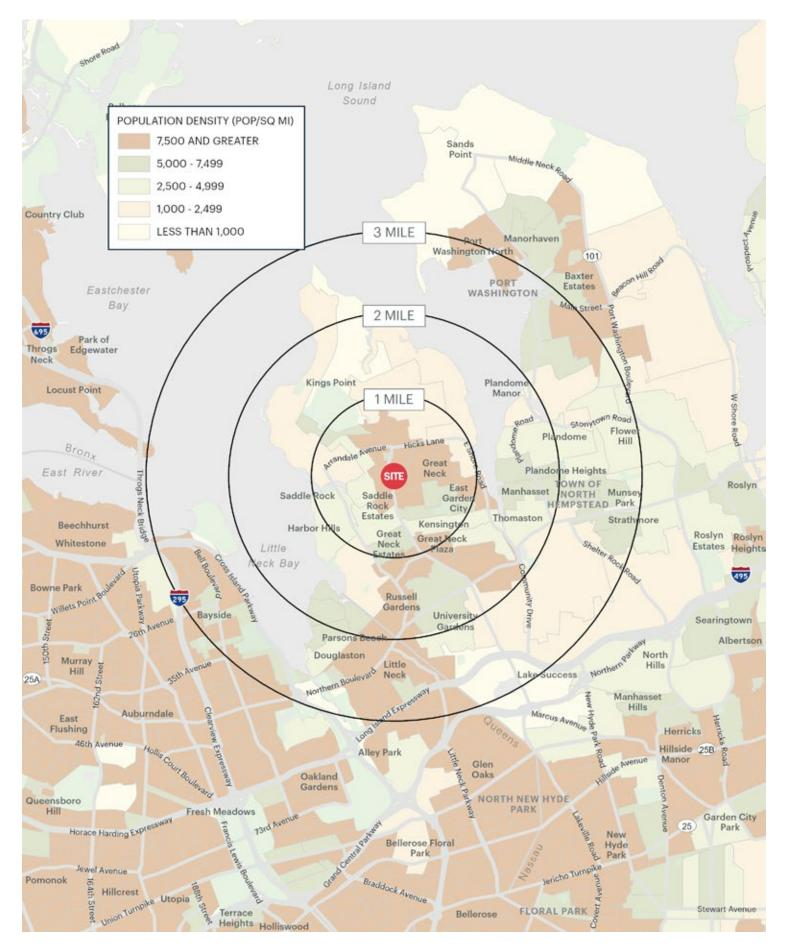
3 MILE RADIUS POPULATION 104,477 HOUSEHOLDS 39,351 AVERAGE HOUSEHOLD INCOM \$184,424 MEDIAN HOUSEHOLD INCOM \$116,329

	<b>COLLEGE GRADUATES</b> (Bachelor's +)
	8,598 - 67.0%
	TOTAL BUSINESSES
	1,078
OME	TOTAL EMPLOYEES
	6,223
OME	DAYTIME POPULATION (w/ 16 yr +)
	16,312

	<b>COLLEGE GRADUATES</b> (Bachelor's +)
	22,224 - 66.0%
	TOTAL BUSINESSES
	3,609
E	TOTAL EMPLOYEES
	24,806
	DAYTIME POPULATION (w/ 16 yr +)
	50,324

	<b>COLLEGE GRADUATES</b> (Bachelor's +)
	47,772 - 63.0%
	TOTAL BUSINESSES
	5,385
ME	TOTAL EMPLOYEES
	60,619
E	DAYTIME POPULATION (w/ 16 yr +)
	116,623

## **AREA DEMOGRAPHICS**





ripcony.com