

ENTRANCE TO PALISADES COURT -SHOPRITE

- Palisades Court ranks
 9th out of 247 in NJ
 Neighborhood Centers,
 which is top 4%
- Palisades Court ranks 213 out of 9,670 for Nationwide Neighborhood Centers, which is top 3%
- Palisades Court had 3M visits in the last 12 months
- ShopRite is ranked 20th out of 256 Nationwide
- ShopRite is ranked 14th out of 135 in New Jersey
- ShopRite had 1.9M visits in the last 12 months

















SPACE AVAILABLE

 RETAIL SPACE

 Space #18
 4,128 SF

 Space #22*
 6,337 SF

 Space #26*
 2,000 SF

 Space #28*
 3,120 SF

 Space #30*
 - 5,422 SF

 *Space #2
 *Space #2

*Space #22, 26, 28, and 30 can be combined for up to ±16,900 SF

ASKING RENT

Upon Request

NNN

\$9.32 PSF (est.)

PARKING

Parking is located directly behind the building and other municipal parking is available throughout the town.

COMMENTS

- Adjacent to Bergen Perfoming Arts Center (Bergen PAC) (200+ events/year; 250,000 annual visitors)
- 29,934 VPD on Palisade Avenue
- Englewood Hospital is just 1/2 mile away, with 5,525 physicians, medical staff, & employees
- Located at traffic light intersection across from ShopRite
- Vibrant downtown with Walk Score[®] Walker's Paradise (96)
- 188 residential units directly above the space

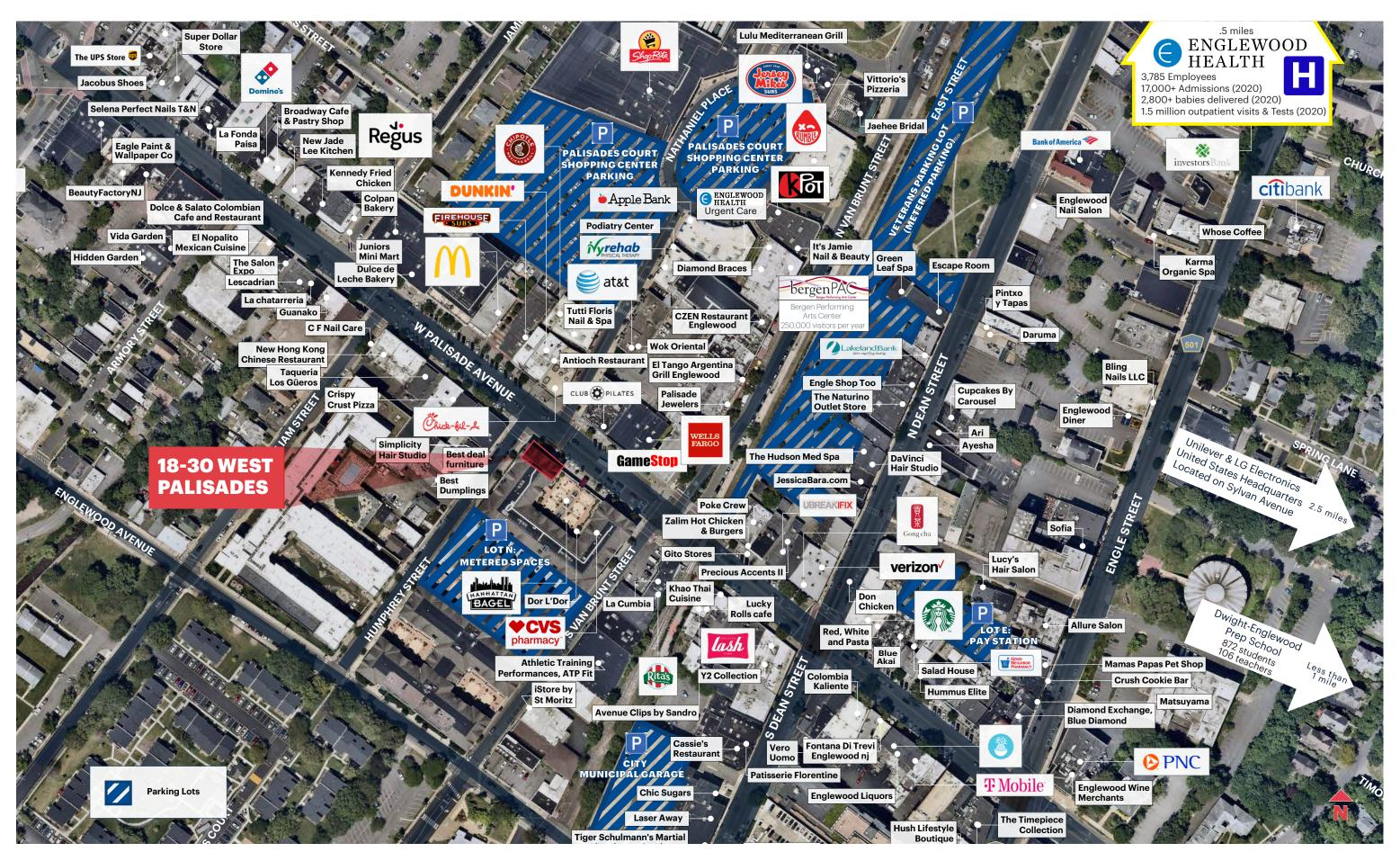
NEIGHBORS

ShopRite and ShopRite Liquors, Dunkin', CVS Pharmacy, Chick-fil-A, Club Pilates, Metro PCS, Wells Fargo, Game Stop, Verizon, ATT, Chipotle, Jersey Mike's, Ivy Rehab, Apple Bank


LOW LEVEL AERIAL - 4,128 SF AND 16,900 CONTIGUOUS SPACE (divisible)

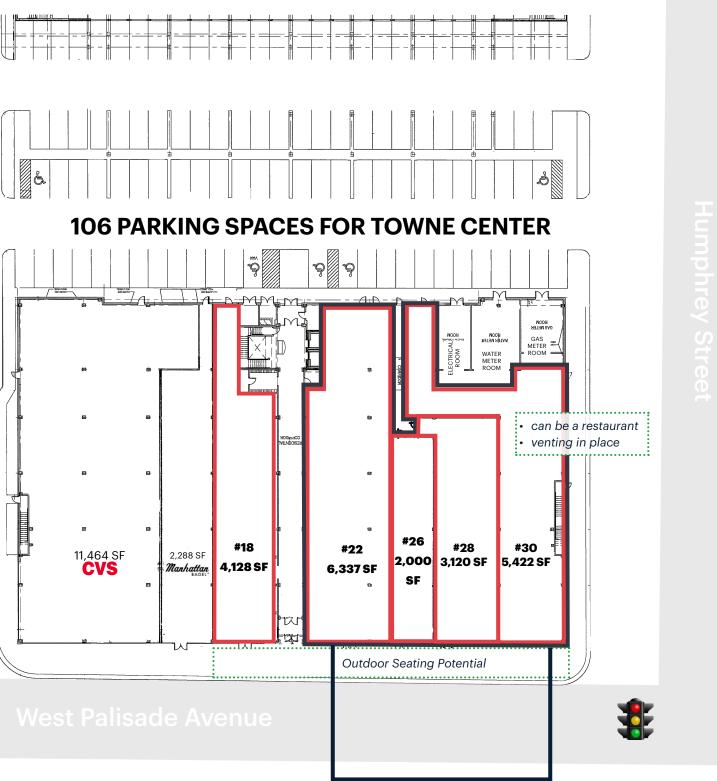


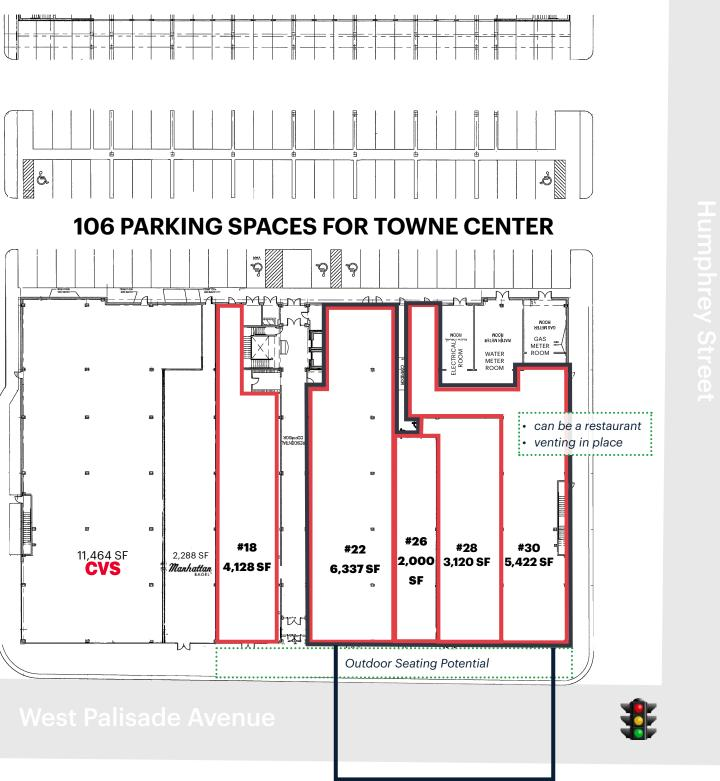
MARKET AERIAL



SITE PLAN & PARKING PLAN FOR 4,128 SF & 16,900 SF

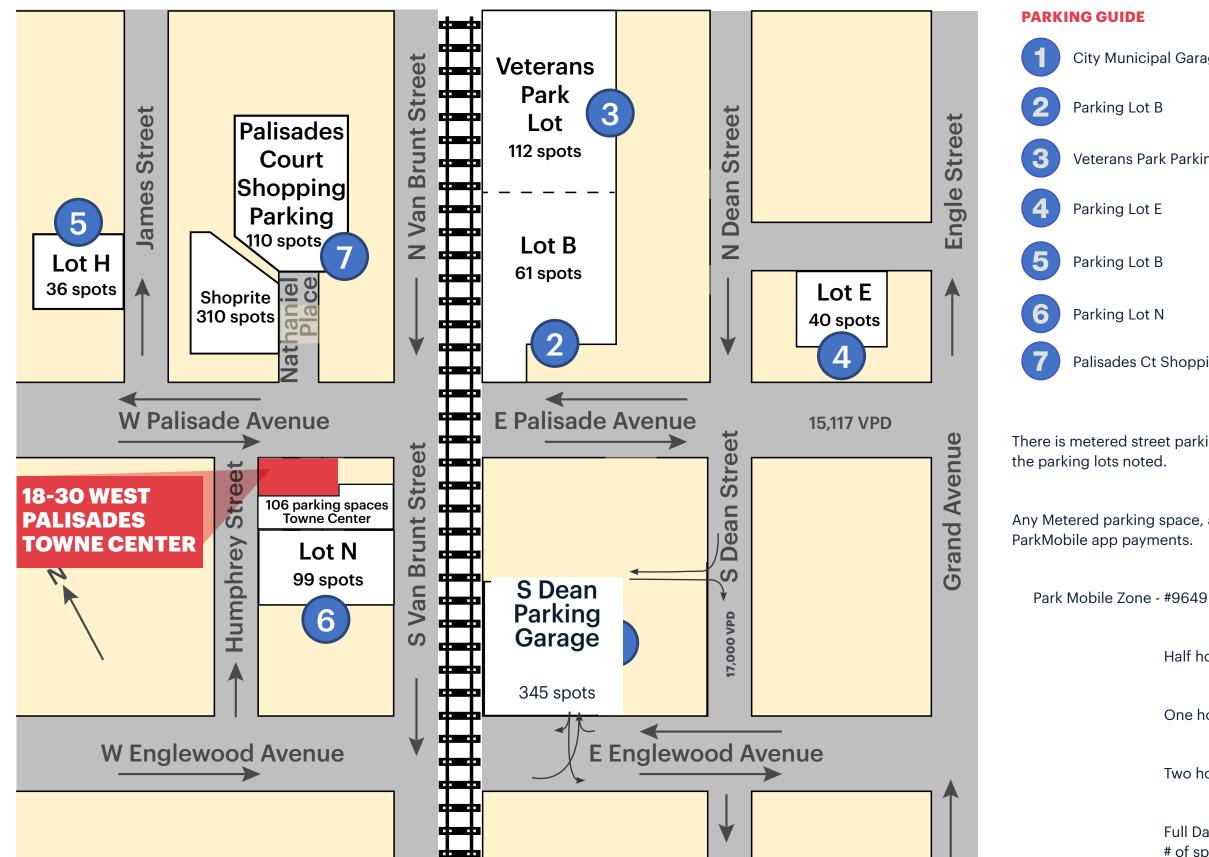






can be combined for up to 16,900 SF

ENGLEWOOD PARKING MAP



City Municipal Garage	Open M - Sat; 7 am - 11 pm
Parking Lot B	Metered Spaces
Veterans Park Parking Lot	Metered Spaces
Parking Lot E	Metered Spaces
Parking Lot B	Metered Spaces
Parking Lot N	Metered Spaces
Palisades Ct Shopping Ctr	Only for shops in Palisades Ct

There is metered street parking throughout Engelwood in addition to

Any Metered parking space, as well as the Municipal Garage, accepts

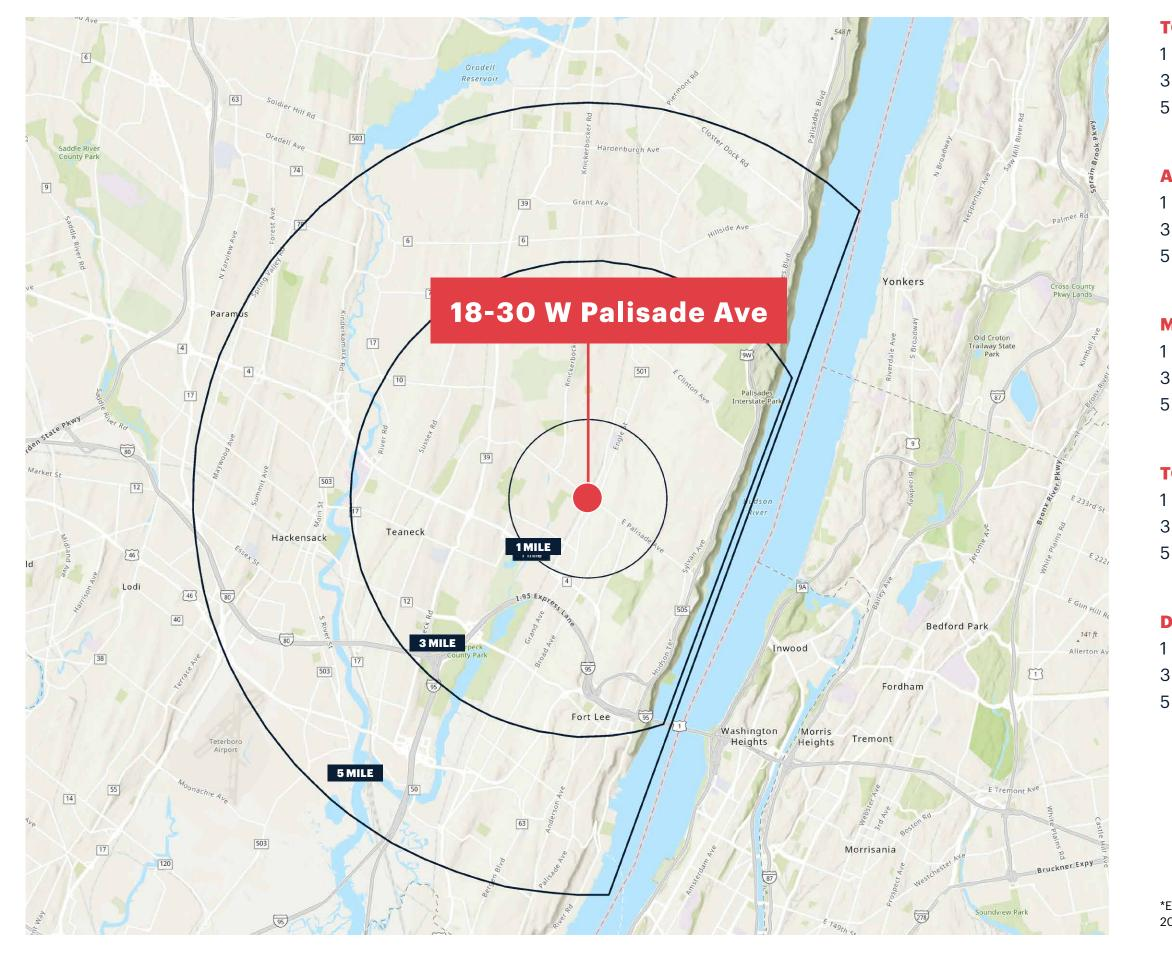
Half hour rate: \$.60

One hour rate: \$.85

Two hour rate: \$1.85

Full Day rate: To be provided depending on # of spaces necessary.

DENSELY POPULATED WITH HIGH INCOMES



TOTAL POPULATION*

22,014
154,374
389,682

AVERAGE HOUSEHOLD INCOME*

\$144,484
\$169,474
\$151,438

MEDIAN HOUSEHOLD INCOME*

mile	\$102,007
miles	\$117,766
miles	\$107,764

TOTAL HOUSEHOLDS*

mile	7,719
miles	54,996
miles	145,252

DAYTIME POPULATION*

24,035
111,258
374,268

CONTACT EXCLUSIVE AGENTS

DEBORAH STONE

dstone@ripconj.com 201.914.4406

CURTIS NASSAU cnassau@ripconj.com

201.777.2302



611 River Drive Third Floor Elmwood Park, NJ 07407 201.777.2300

Please visit us at ripconj.com for more information

This information has been secured from sources we believe to be reliable, but we make no representations as to the accuracy of the information. References to square footage are approximate. Buyer must verify the information and bears all risk for any inaccuracies.